

SPECIFICATIONS:

NO. OF POSITIONS: 2, TRIP AND RESET

NO. OF SECTIONS: 9

CONTACTS: 2 NORMALLY OPEN

2 NORMALLY CLOSED

PER DECK

ACTION: 45° POSITIVE TRIP DETENT

STATIONARY CONTACTS: SILVER OVER COPPER

NAMEPLATE: AS SHOWN

CCOIL SPECIFICATIONS:

OPERATING VOLTAGE: 24 VDC THRESHOLD VOLTAGE: 6 VDC OPERATING RANGE: 10 - 40 VDC

CURRENT AT RATED VOLTAGE: 7.3 AMPS

ELECTRICAL RATINGS: 25 A/120 VAC 3 A/ 125 VDC

15 A/240 VAC 1 A/ 250 VDC

6 A/600 VAC

OVERLOAD CURRENT (50 OPERATIONS):

95 A/120 VAC 65 A/240 VAC

35 A/600 VAC

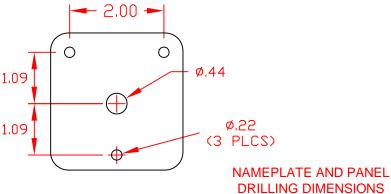
DIELECTRIC STRENGTH: 2200 VRMS

INSULATION RESISTANCE: 100 MEGOHMS INITIAL

CONTACT RESISTANCE: 10 MILLIOHMS MAX. INITIAL

	CONTACTS	POSITION	
DECK		TRIP	RESET
	11 •——— 13		\times
1	12 ⊶ 18	\times	
	15 ⊶		${ \times }$
	16 ⊶	\geq	
	21		\ge
2	22	\geq	
	25		\times
	26 ⊶	\times	
	31 • 33		\times
3	32 ⊶ → 38	\times	
	35 ⊶ → 37		\times
	36 ⊶ → 34	\times	
4	41 • 43		\times
	42	\times	
	45 ⊶		\times
	46 • 44	\times	

		POSITION	
DECK	CONTACTS	TRIP	RESET
5	51 ⊶		\times
	52 ⊶ 58	\times	
	55 •——— 57		\times
	56 ⊶ 54	\geq	
6	61 •——— 63		\times
	62	\geq	
	65 ⊶ ⊢ → 67		\geq
	66 ⊶⊩	\geq	
7	71 •——— 73		\times
	72	\times	
	75 ⊶ → → 77		\times
	76 ⊶⊩⊸ 74	\times	
	81 •——— 83		Х
8	82	\times	
	85 ⊶⊩		\times
	86	\times	
	91 •——— 93		\times
9	92	\times	
	95 ⊶		\times
	96 ⊶	\supset	



LOCK-OUT RELAY SPECIFICATION SHEET



308 COMPONENTS DRIVE SMITHFIELD, NC 27577 USA 7609A

REV

ADDITIONAL INFO ON BACK

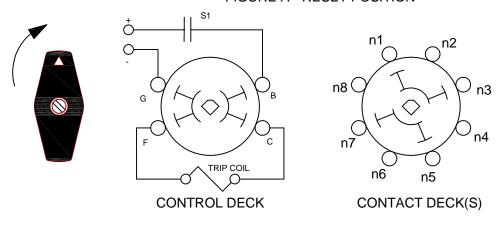
REVISIONS
TR DESCRIPTION DATE APP

LOCK-OUT RELAYS (LOR)

GENERAL OPERATION:

THE HANDLE OF THE LOR MUST BE MANUALLY ROTATED CLOCKWISE TO PLACE THE UNIT IN THE "RESET" POSITION (SEE FIGURE A)

FIGURE A - RESET POSITION

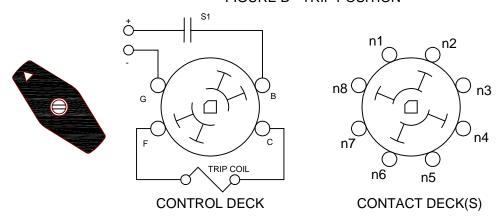


WHEN A PREDETERMINED CONDITION EXISTS, A SIGNAL WILL BE SENT TO S1 WHICH WILL ACTIVATE THE COIL AND CAUSE THE LOR TO "TRIP". THE "B" AND "G" CONTACTS ON THE CONTROL DECK PROVIDE THE CONNECTION TO THE CONTROL CIRCUIT THROUGH S1 WHICH CAN BE A CONTACT OF ANY TYPE I.E. SWITCH, RELAY.... THE LOR CONTACTS IN FIGURE "B" ARE IN THE "TRIPPED" POSITION.

THE LOR WILL REMAIN IN THE "TRIPPED" POSITION UNTIL MANUALLY RESET.

FIGURE B - TRIP POSITION

SMITHFIELD, NC 27577 USA



LOCK-OUT RELAY SPECIFICATION SHEET



7609A
308 COMPONENTS DRIVE