

12

SHALLCO SERIES 26 Part Number: 26502D 24VDCABC

General:

Meets requirements for 1 - 25 ampere switching of resistive loads to .75 power factor at voltages to 600 VAC and 250 VDC resistive loads

Electrical Ratings:



25A/120 VAC 15A/600 VAC 20A/600 VAC (RES) 3A/125 VDC 1A/250 VDC

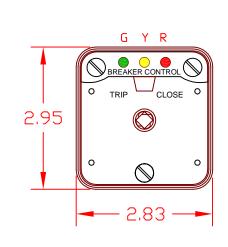
- * Voltages: 250 V DC, 600 VAC
- * Current carrying capacity: 25 amperes
- * Dielectric Withstanding Voltage: 2200 Vrms
- * Contact Resistance: Initial, 10 milliohms max.
- * Insulation Resistance: 100 Megohms min., initial
- * Switch is supplied with a lighted escutcheon plate: Input voltage: 24 VDC Wiring: As shown

Mechanical:

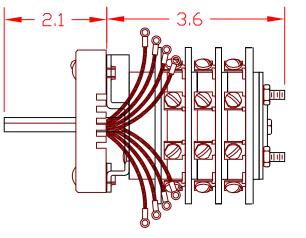
- * Sections: 1
- * Positions: 2
- * Indexing: 45°
- * Rotational Life: 65,000 operations

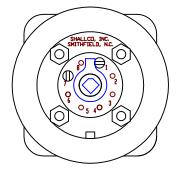
Materials and Finishes:

- * Rotors and Stators: Thermoset Plastic, UL 94VO
- * Rotor contacts: Phosphor bronze
- * Stator contacts: Silver plated copper, screw type
- * Terminal hardware: silver plated brass
- * Exterior Metal: Steel with zinc chromate finish
- * Knob: thermoset phenolic

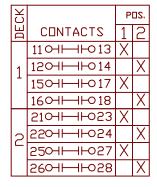


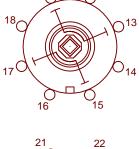
SHALLCO

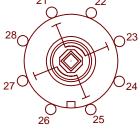


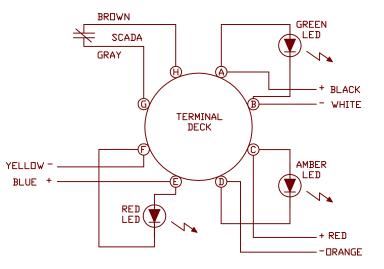


CONTACT TABLE









26502D 24VDCABC