SHALLCO SERIES 1610 Part No.: 16A10A1-B-1

SHALLCO

General:

Meets requirements for 1 - 13 ampere switching of resistive loads to .75 power factor at voltages to 600 V AC and 28 V DC resistive loads

Electrical:

* Ratings:

15 A 125 VAC

5 A 250 VAC 3 A 600 VAC

5 A 30 VDC 1 A 125 VDC car. ar.

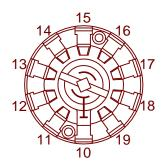
- * Current carrying capacity: 15 amperes
- * Dielectric Withstanding Voltage: 1500 Vrms
- * Contact Resistance: Initial, 10 milliohms max.
- * Insulation Resistance: 1000 Megohms, initial

Mechanical:

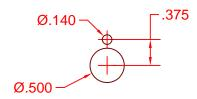
- * Sections: 1;
- * Poles: 1
- * Positions: 10 continuous, "Off" + 9 "On"
- * Operation: Non-shorting (Break Before Make)
- * Indexing: 36° positive detent
- * Rotational Life: 65,000 operations

Materials and Finishes:

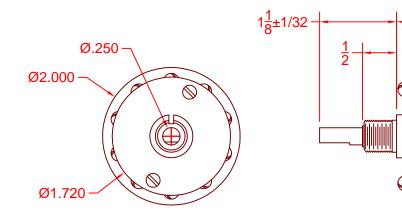
- * Rotors and Stators: Thermoset Plastic, UL 94VO
- * Rotor contacts: Silver plated phosphor bronze
- * Stator contacts: Silver plated copper, screw type
- * Terminal hardware: silver plated brass
- * Exterior Metal: Steel with zinc chromate finish
- * Knob: thermoset (phenolic), black with pointer
- * Mounting hardware: Hex nuts (2), anti-rotation washer, and lockwasher

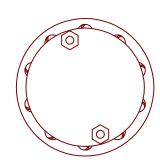


		POSITION									
DECK	CONTACTS	1 (OFF)	2	3	4	5	6	7	8	9	10
	10 ⊶		\times								
	 12			\times							
	──── 13				\times						
1	 					\times					
	 15						\times				
	 16							\times			
	 								\times		
	 18									\times	
	<u> </u>										\times



MOUNTING HOLE **DETAIL**





1610A1-B-1



308 COMPONENTS DRIVE SMITHFIELD, NC 27577 USA